


BOARD & BATTEN














TruCedar® 10" Board & Batten in Spruce | Fascia and Trim in Black










TruCedar 6" Board & Batten in Ironstone | Fascia and Trim in Black








TruCedar 6" & 10" Board & Batten in Fresh Canvas | Vesta 5" Plank in Aged Walnut | Fascia and Soffit in Black, Trim in White










TruCedar 6" Board & Batten in White | Soffit and Trim in White



TruCedar 6" Board & Batten in Napa Vine | Soffit and Trim in Black

















TruCedar 6" Board & Batten in White and Vesta 5" Plank in Gilded Grain | Fascia and Trim in Black

nucedan o Board o Battern in white and veste o Name in Justice and William Indiana and William Batter













TruCedar Single 8" and 6" Board & Batten in White | Soffit, Fascia, Drip Edge, Rainware and Trim in Black





TruCedar Single 8" in Bennington Beige and 6" Board & Batten in Ironstone | Drip Edge, Soffit and Trim in Ironstone













TruCedar Single 8" and 10" Board & Batten in Weathered Wood | Fascia, Soffit and Trim in White






TruCedar in 6" Board & Batten | Vesta Plank in White & Tourmaline | Fascia, Soffit and Trim in Black





TruCedar 6" Board & Batten and Single 6" in Weathered Wood | Fascia, Soffit and Trim in White









Although we make every effort to ensure color accuracy in our printing process, due to printing limitations, your final products may not be an exact match to those shown.

PRODUCT DETAILS

PROFILES

• Double 4"

- Single 8"
- Single 6"

- Single 6" Dutch Lap
- 6" Board & Batten 10" Board & Batten

MATERIAL

Steel

THICKNESS

0.016"

APPLICATION

- Horizontal (Lap)
- Vertical (Board & Batten)

SOLID AND WOODGRAIN COLORS

TruCedar's embossed color palette was designed to bring style to the exterior of a home. Its HD2 woodgrains use 2 paint colors for high and low key tones for natural wood variations.

COATING

Lap and Board & Batten

- Kynar® (50% PVDF)
- CarbonTech60™

TECHNICAL DATA

TruCedar® steel siding utilizes one of the strongest, most versatile, and recyclable materials on our planet, reducing your carbon footprint and safeguarding against costly repairs.

BUILDING CODE RATINGS

R703.3 Wall Covering Nominal Thickness and attachments. *Source: IRC 2018*

With low energy use and zero off-gassing or maintenance concerns, TruCedar is an environmentally friendly siding solution.

MATERIAL/PAINT & COATINGS DATA

- 100% Recyclable
- VOC-free coatings
- Lead free finishes

With rigorous testing, you can feel safe and at ease, knowing the home is protected.

FLAME SPREAD AND SMOKE DEVELOPED RATINGS

ASTM E84-18b Class A Rating

STRUCTURAL PERFORMANCE RATING

ASTM E1592-05

IMPACT RESISTANCE RATING

UL2218 Class 4 Rating

The look of wood, the performance of steel. TruCedar siding steel core provides unmatched impact resistance and doesn't crack, melt or wick water like other siding materials.

INSTALLATION

Lap and Board & Batten siding must be installed on a minimum $\frac{1}{2}$ " O.S.B. or plywood solid flat wall over house wrap. Fasten all panels loose (floating) to the wall using $\frac{1}{2}$ " nails or screws, inserting fasteners into the holes along the top of the panel 16" on center. Ensure each panel is level and fully engaged to the one below via the pre-rolled feature at the bottom of the panel before fastening it.

WARRANTY

Our Lifetime Limited Warranty includes protection against peeling, flaking, chipping, cracking, color fade, chalking, rust, hail, and abrasion. TruCedar's steel core is unlike any other and designed to defend against whatever nature throws at it. An anti-corrosive zinc barrier provides unyielding protection to last generations.

AVAILABILITY & COST

Our products are available locally through Quality Edge distributors. Our distributors can provide current pricing. Contact us to put you in touch with a local Quality Edge representative in your area who can provide you distributor information.

MAINTENANCE


Remove any and all debris that may accumulate on the wall during its lifespan to keep it moisture free. Tighten any loose fasteners or trim pieces as access allows.

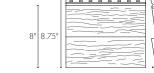
Do not attempt to repair or replace any parts of the system without consulting a certified applicator. Repainting the wall should not be necessary through the duration of the warranty.


TECHNICAL SUPPORT

Complete technical information and literature is available at: www.QualityEdge.com/Resources.











SINGLE 6"

SINGLE 6" DUTCH LAP

DOUBLE 4"

SINGLE 8"







6" BOARD & BATTEN

10" BOARD & BATTEN

SEAMLESS SIDING COIL *Non-Embossed, multiple size options*

Quality Edge reserves the right to alter specifications without general notice or obligation to make similar changes in products previously manufactured.





888.784.0878

QualityEdge.com 550 3 Mile Rd. NW Suite E Walker, MI 49544